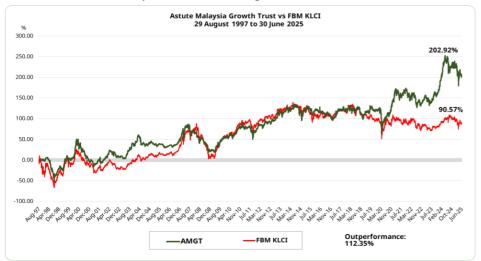
# **Astute Malaysia Growth Trust**

June 2025

To seek capital appreciation over the medium to long term.

#### **FUND PERFORMANCE BREAKDOWN**

Performance chart since inception (Source: Bloomberg)



Cumulative Performance (%)	YTD	1 Month	3 Months	6 Months	1 Year	3 Year	5 Year	Since Inception
Fund	-9.96	-1.15	-3.54	-9.97	-9.89	+27.57	+51.69	+202.92
Benchmark	-6.66	+1.63	+1.28	-6.66	-3.59	+6.14	+2.13	+90.57

Calendar Year Performance (%)	Malaysia Growth Trust	Benchmark*
YTD 2025 @ 30.06.2025	-9.96	-6.66
2024	+24.64	+12.90
2023	+9.58	-2.73
2022	-5.61	-4.60
2021	+4.77	-3.67
Since inception (29.08.1997)	+202.92	+90.57

### **HISTORICAL DISTRIBUTIONS**

Distribution (ex-date)	Distribution / Unit	Unit Split
24.05.2024	0.9 sen	Nil
14.04.2023	0.8 sen	Nil
12.03.2022	0.8 sen	Nil
13.03.2021	0.5 sen	Nil
14.03.2020	2.0 sen	Nil
16.03.2019	2.0 sen	Nil

#### SPECIFIC RISKS

Market Risk, Particular Stock Risk, Warrant Risk, Negative Return Risk, Currency Risk, Country Risk.

#### **FUND FACTS**

Launch Date 06 August 1997 Category / Type Equity / Growth

#### **FEES & CHARGES**

**Sales Charge** Up to 5.2632% of NAV/unit

**Management Fee** 

1.50% p.a of NAV

Trustee

Maybank Trustees Berhad

**Trustee Fee** 

0.05% p.a of NAV

#### TRANSACTION DETAILS

**Min Initial Investment** 

EPF/Cash = RM 1,000

**Min Additional Investment** EPF = RM 1,000 / Cash = RM 100

**FUND NAV** NAV Date Hiah 0.2590 Sen 07.01.2025 Low 0.2133 Sen 09.04.2025

Fund Volatility

Lipper Analytics

10 JUNE 25

**BENCHMARK** \* FBM KLCI

**FUND VOLATILITY** 

**NAV PER UNIT** 

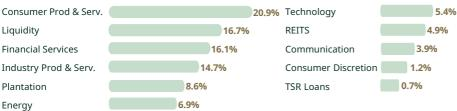
RM 0.2313

**FUND SIZE** RM 12,055,931.88

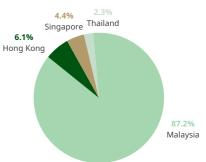
**BLOOMBERG** 

JFAMGRI MK EQUITY

#### **FUND ALLOCATION**







## **TOP 5 HOLDINGS**

Holdings	Sector	%
Alliance Bank	Financial Services	10.55
United Plantations	Plantation	8.60
Bumi Armada	Energy	6.91
Hong Leong Industries	Consumer Products & Services	6.65
YTL REIT	REITS	4.91

Disclosure Statements: Based on the Fund's portfolio returns as at 10 June 2025, the Volatility Factor (VF) for this Fund is 12.1 and is classified as 'High' (source: Lipper). 'High' includes funds with VF that are above 12.015 but not more than 16.495. The VF means there is a possibility for the Fund in generating an upside return or downside return around this VF. The Volatility Class (VC) is assigned by Lipper based on quintile ranks of VF for qualified funds. VF is subject to monthly revision and VC will be revised every six months. The Fund's portfolio may have changed since this date and there is no guarantee that the Fund will continue to have the same VF or VC in the future. Presently, only funds launched in the market for at least 36 months will display the VF and its VC. A copy of the Master Prospectus dated 17 August 2023 and the Product Highlighits Sheet ("PHS") have been registered and lodged with the SC. A PHS highlighting the key features and risks of the Fund is available and investors have the right to request for a PHS. Investors are advised to obtain, read and understand the Prospectus and the PHS before investing and to consider the fees and charges involved. The Prospectus and the PTS can be obtained from our office, our authorised distributors, consultants or representatives. Any issue of units to which the Prospectus relates will only be made on receipt of a Master Account Application Form referred to and accompanying with a copy of the Prospectus.

Warning Statements: This fact sheet has not been reviewed by the Securities Commission Malaysia ("SC"), Federation of Investment Managers Malaysia ("FIMM") and Employees Provident Fund ("EPF"). The SC, FIMM and EPF are not liable for this fact sheet and are not in any way associated with this fact sheet. The SC, FIMM and EPF are not responsible for the contents herein and do not make any representation on the accuracy or completeness of this fact sheet, either in whole or in part. Where unit trust loan financing is walking to read and understand the contents of the unit trust loan financing risk disclosure statement before deciding to borrow to purchase units. The price of units and distributions payable, if any, may go down as well as up. Where a unit split/distribution is declared, you are advised that following the issue of additional units/distribution, the net asset value per unit will be reduced from pre-unit split NAV/curm-distribution NAV. Where a unit split is declared, the value of your investment in Malaysian Ringgit will remain unchanged after the distribution of the additional units. The past performance of the Fund should not be taken as an indicative of its future performance.